Effect of CO₂ Enrichment on Photosynthetic Behavior of *Podophyllum Hexandrum* Royle, an Endangered Medicinal Herb.

Ashish Kumar Chaturvedi ^{*}, Rajiv Kumar Vashistha, Neelam Rawat, Pratti Prasad and Mohan Chandra Nautiyal High Altitude Plant Physiology Research Centre Post Box No. -14, H N B Garhwal University Srinagar Garhwal – 246174, Uttarakhand, India *ashi spc@rediffmail.com

Abstract: The effect of a doubling in the atmospheric CO₂ concentration on the morpho-physiology of an endangered medicinal herb, *Podophyllum hexandrum* Royle was investigated. Open top chambers (OTCs, 3.0 m diameter, 2.4 m in height) were used to expose plants to ambient and elevated CO₂ concentration ($650\pm50 \ \mu mol \ mol^{-1}$) from June to September at an alpine expanse of Garhwal Himalaya. Photosynthetic rate (A, $\mu mol \ m^{-2} \ s^{-1}$) expressed per unit leaf area was stimulated during the first 30 days thereafter a significant decrease in its rate was recorded. Transpiration rate (E, mmol m⁻² s⁻¹) was found decreased significantly throughout the CO₂ enrichment wherein stomatal conductance (g_s, mol m⁻² s⁻¹) have shown a significant reduction initially. At the end of the study, SLA was reduced by 29.45 %, which can partly be explained by an increased dry matter content of the leaves. Total dry matter production significantly increased by 96.40 % after 90 days of CO₂ exposure. This significant increase may be explained by increased RWR. Organic Carbon in aboveground and belowground compartment has shown a significant increment whereas in case of total nitrogen results were found non-significant. Overall study concludes that the medicinally used part of this plant *i.e.* rhizome/root have shown a significant increment. Thus, further studies on impact of elevated CO₂ on principle active component of this endangered plant may be observed. [Journal of American Science 2009; 5(5): 113-118]. (ISSN: 1545-1003).

Keywords: Elevated CO₂, photosynthetic rate (A), transpiration rate (E), stomatal conductance (g_s) , specific leaf area (SLA) and root weight ratio (RWR)

1. Introduction

Doubling of present CO_2 concentrations with rising of global air temperature (1.8-4.0°C) over this centuary are predicted (IPCC, 2007). Increased atmospheric carbon dioxide concentrations associated with increasing temperatures are predicted to have profound impacts on terrestrial ecosystems (Ward and Strain, 1999). The effects of simulated environmental changes, such as temperature, soil water content, nutrient availability, UV-B radiation and CO_2 concentration, on plant growth and productivity have already been studied in arctic, subarctic and alpine regions (Chapin and Shaver, 1996; Havström et al., 1993; Körner et al., 1997; Wada et al., 2002). But, till date no such study have been initiated in alpine and sub alpine regions of India.

Different species respond differently to elevated CO_2 . Bazzaz et al., (1995) showed that even individual families might respond differently to elevated atmospheric CO_2 , and suggested that future CO_2 levels would lead to increased intensity of natural selection. Likewise, there is a choice to be made whether to represent variation within a species, or to minimize genetic noise by moving from species \rightarrow provenance \rightarrow population \rightarrow half-sib family \rightarrow full sib family, i.e. clone. Gaining knowledge from each genetic level is relevant to the question of up scaling results, and

selection under elevated CO_2 of genotypes for future forests. Plant age and the use of single leaves, single branches, single trees, stands or full ecosystems are of great importance to results and possible interpretations of effects of elevated CO_2 (Saxe et al.,1998).

In various studies, the photosynthetic enhancement that occurred at elevated CO_2 either persisted indefinitely (Ziska et al.,1990) or was partly to fully reversed after days to weeks of CO_2 enrichment (DeLucia et al.,1985; Yelle et al.,1989). Elevated CO_2 directly increases leaf-level net photosynthesis in many plant species (Dahlman 1993), whereas stomatal conductance in usually decreased (Tyree and Alexander 1993).

Podophyllum hexandrum is an endangered medicinal herb of Western Himalaya, belongs to the family podophyllaceae, locally known as Van kakri. In Garhwal, it is found in restricted pockets between 2700-3600 m asl altitudes in sub-alpine and alpine regions between Quercus scrub or between boulders in shady areas. To the best of our knowledge effect of elevated CO_2 on the physiology of this plant in near natural condition has not been assessed. The present study has been conducted with the objectives as how the morphology of selected medicinal plant species will be affected under elevated CO_2 ? Whether photosynthetic

acclimation will contribute to increased productivity?

2. Materials and methods

2.1 Site description

The selected site for the present work was the alpine field station of High Altitude Plant Physiology Research Centre of H.N.B. Garhwal University, Srinagar, Garhwal, situated at Tungnath $(30^0 14'N Latitude and 79^0 13'E longitude at an altitude of 3600 m asl.).$

2.2 CO₂ enrichment

Open top chambers (OTCs, 3.0 m diameter, 2.4 m in height) were used to expose plants to ambient and elevated CO_2 concentrations from June through September 2008. One of the Open Top Chambers (OTC) was treated as Control Open Top Chamber (COTC) in which ambient air was circulated and monitored whereas in other Open Top Chamber (EOTC) elevated CO_2 (650±50 µmolmol⁻¹) was maintained. The pure carbon dioxide was supplied through five (20 Kg gas capacity) carbon dioxide cylinders fitted in a row. Air circulation was done to the chamber via air blowers located near the base of the chamber and CO_2 was added to the incoming air maintaining a positive air pressure and flow within the chambers {design modified from (Uprety 1998)}.

Twenty seedlings of Podophyllum hexandrum were transplanted inside both COTC (where ambient CO₂ was provided) treated as control and in EOTC (where elevated CO₂ was provided). In selection of seedling transplantation, most homogeneous seedlings of same age were selected for exposure. CO₂ exposure/ CO2 enrichment was initiated after two weeks of acclimatization inside Open Top Chambers. Morphological and photosynthetic measurements were performed at a three time interval as 30, 60 and 90 days after CO₂ treatment (DAT). Changes in dry matter content of above ground and belowground compartment were done at final harvest (90 DAT).

2.3 Morphological variations

Morphological variations were recorded in marked seedlings for different morphological observations *viz.*, plant height, and number of leaves and leaf area.

2.4 Measurement of photosynthetic parameters

Leaves of each marked plant were randomly selected for leaf gas exchange measurements. The leaf chamber was oriented to obtain maximum light interception, to get light saturated readings by means of a Portable Photosynthetic System (LCPro+, ADC Ltd, UK). The following parameters were assessed per unit leaf area: Photosynthetic rate (A), stomatal conductance (g_s) and transpiration water loss (E). Measurements were performed for cloudless days.

2.5 Shoot-Root dry weight, Specific leaf area (SLA), Leaf area ratio (LAR), Shoot weight Ratio (SWR) and Root weight ratio (RWR)

After 90 days of CO₂ exposure, marked 10 plants

were harvested from both condition i.e. control (ambient CO_2) and elevated CO_2 (650±50 µmolmol⁻¹). Plants were brought to laboratory and separated into above ground and belowground parts. Dry weight (total, leaf, root, shoot dry weight) were recorded after keeping plants inside oven (80°C) for 24 hrs. Leaf area ratio (LAR), Specific leaf area (SLA), Shoot weight ratio (SWR) and Root weight ratio (RWR) were calculated as per Hunt (1982).

2.6 Nutrient analysis (organic carbon and Total nitrogen)

Dried powdered samples of above ground and belowground parts were used for Organic Carbon content as per Okalebo et al. (1993) and Total Nitrogen (%) according to method of Allen, 1974.

3. Results

3.1 Morphological features

Plants exposed to elevated level of CO_2 have shown increase in plant height throughout the experiment (ns, P>0.05). In case of leaf area initially after 30 days of CO_2 enrichment, there was a slight increase in leaf area of plants grown in elevated CO_2 (ns, P>0.05); thereafter a decrease in leaf area of plants grown in elevated CO_2 was found (P<0.01). Leaf numbers were not found significantly differed throughout the experiment. Variations in plant height, leaf area, and leaf number of *P. hexandrum* grown at ambient and elevated CO_2 conditions are shown in Figure 1, 2 and 3 respectively.

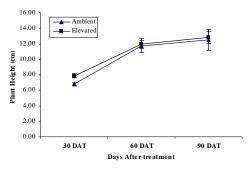


Figure 1. Variation in plant height of *P. hexandrum* exposed to CO_2 enrichment

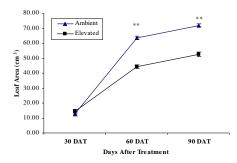


Figure 2. Variation in leaf area of *P. hexandrum* exposed to CO_2 enrichment

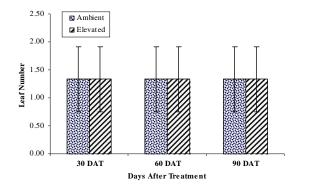


Figure 3. Variation in leaf number of *P. hexandrum* exposed to CO_2 enrichment

3.2 Photosynthetic characteristics

Net photosynthetic rate (A) of the leaves of elevated CO2-grown plants were found increased initially during 30 DAT as compared to those of ambient CO₂-grown plants (P<0.01, Figure 4), thereafter during 60 DAT and 90 DAT, the A of elevated CO₂-grown plants was found significantly decreased (P<0.01) as compared to those of ambient CO₂-grown plants respectively. Transpiration water loss (E) was found significantly decreased in plants grown in elevated CO₂ (P<0.01) compared to ambient grown plants throughout the CO_2 exposure (Figure 5). Stomatal conductance (g_s) found decreased initially during 30 DAT as compared to those of ambient CO₂-grown plants (P<0.05, Figure 6), thereafter during 60 DAT and 90 DAT, the A of elevated CO₂-grown plants was found increased (ns; P>0.05) as compared to those of ambient CO2-grown plants respectively.

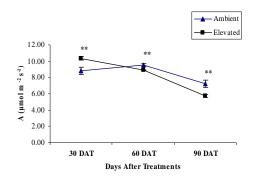


Figure 4. Changes of photosynthetic rates (A) of *P.* hexandrum during CO₂ enrichment.

Values are Mean+ SD (n = 5). Significant differences at the 5% (*) and 1% (**) level were determined with Fisher's protected LSD test.

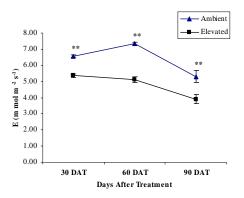


Figure 5. Effect on Transpiration rate (E) of *P*. *hexandrum* to CO_2 enrichment.

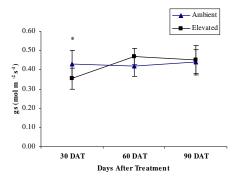


Figure 6. Stomatal conductance (g_s) of *P. hexandrum* in ambient and elevated CO₂ conditions.

3.3 Dry matter distribution, Leaf area ratio (LAR), Specific leaf area (SLA), Leaf weight ratio (LWR), Shoot weight ratio (SWR) and Root weight ratio (RWR)

Total biomass and dry matter partitioning to roots ambient $(330\pm50\mu molmol^{-1})$ and of elevated (650±50µmolmol⁻¹) CO₂-grown plants were measured at 90 DAT. Total biomass at final harvest was 96.40% greater in elevated than in ambient CO₂-grown plants. Root biomass significantly increased in elevated CO₂-grown plants (P<0.01), whereas shoot biomass did not (P>0.05). CO₂ treatment effect on the allocation of dry matter from stem to roots was seen (Table 1). However, the investment of dry matter in relation to the acquired leaf area was altered, leading to a reduction of the SLA (P<0.01; Table 1). As a consequence of the reduction of the SLA and LWR, the LAR, the product of SLA and LWR, was also reduced at high CO₂. Whereas increased RWR (P<0.05) was found in plants grown in elevated CO₂ (Table 1).

Parameters	Ambient	Elevated	Level of Significance
Leaf dry weight (g)	0.27±0.02	0.29±0.03	ns
Shoot dry weight (g)	0.37±0.01	0.40 ± 0.01	ns
Root dry weight (g)	1.29±0.61	2.88±0.18	**
Total dry weight (g)	1.67±0.60	3.28±0.22	**
LAR $(m^2 g^{-1})$	46.48±14.22	16.04±0.61	*
$SLA (m^2 g^{-1})$	260.83±14.17	183.99±15.55	**
LWR (g g^{-1})	0.18 ± 0.05	0.09±0.01	*
SWR (g g^{-1})	0.24 ± 0.08	0.12±0.03	*
RWR (g g^{-1})	0.76 ± 0.08	0.88±0.03	*

Table 1. Variation in dry matter content, LAR, SLA, SWR, and RWR of <i>P. hexandrum</i> exposed to ele	evated CO ₂
--	------------------------

Values are Mean+ SD. Significant differences at the 5% (*) and 1% (**) level were determined with Fisher's protected LSD test. ns non- significant

* significant at LSD<0.05

** significant at LSD<0.01

3.4 %Organic carbon and % total nitrogen in aboveground and belowground compartments Organic carbon was found significantly increased

in above and belowground compartments (P<0.05 and P<0.01 respectively), whereas for % total nitrogen results were found non-significant (Table 2).

Table 2. Variation in % organic carbon and % total nitrogen of aboveground and belowground compartments of *Podophyllum hexandru*m exposed to elevated CO₂

Nutrients	Compartments	Ambient	Elevated	LSD
Organic carbon %	Aboveground	1.60±0.43	2.33±0.13	0.55*
	Belowground	3.45±0.21	5.55±0.37	0.91**
Total Nitrogen %	Aboveground	0.51±0.16	0.37 ± 0.08	ns
	Belowground	0.42 ± 0.14	0.56±0.14	ns

Values are Mean+ SD. Significant differences at the 5% (*) and 1% (**) level were determined with Fisher's protected LSD test.

4. Discussion

The results of elevated CO₂ on P. hexandrum Royle indicates that this species responded similarly to elevated levels of atmospheric CO₂ compared to other species previously tested (Kimball 1983, Cure & Acock 1986). Total dry weight was increased by 96.40%, which may be due to a stimulation of the growth during the first thirty days of the experiment. Such a transitory stimulation of the growth rate has been reported for many other species (Bazzaz 1990). The positive response to elevated CO₂ was due to the stimulation of the rate of photosynthesis initially. However constant reduction of the SLA as a transient effect of the CO₂ level on photosynthesis is indicated by the drop of the photosynthesis rate at high CO₂ as duration of exposure increased i.e. 60 DAT and 90 DAT. This time course has been found for many species, although for some the positive effect is maintained for a much longer period

(Bazzaz 1990).

The increase in photosynthesis is partly offset by a decrease in SLA Similar to other studies previously done (Poorter et al., 1988). This decrease in SLA is at least partly may be due to accumulation of starch (Wong 1990). Thus, one of the causes of the relatively minor stimulation of high CO_2 concentrations is that the increased photosynthetic supply is not used for investment in new actively growing material (e.g. leaf area) but accumulated as starch in the chloroplasts. The decrease in SLA is a phenomenon which occurs in many plants exposed to elevated CO_2 levels (Bazzaz 1990). This effect is partly explained by the higher dry matter concentration in the leaves.

The product of the SLA and the LWR *i.e.* LAR was affected similarly as the SLA. This indicates that under high CO_2 conditions these *P. hexandrum* plants acquire a smaller total leaf area relative to the total plant

weight. Whereas RWR was found increased that may be partly due to allocation of dry matter to roots. To date many conflicting information on effects of CO_2 level on dry matter allocation have been published.

Frequently observed response of elevated CO_2 is the production of leaves with a higher C: N ratio than at ambient CO_2 (Luo et al., 1994; Curtis, 1996). Our results correlates with these studies as C: N ratio was increased in elevated CO_2 grown plants as compared to ambient grown plants.

In several experiments where leaf N decreases in plants under elevated CO₂. This is true even when N-Contents are corrected for starch and soluble sugar Accumulation in elevated CO₂ (Curtis et al., 1995), suggesting that C-dilution does not account entirely for this effect. Changes in tissue composition induced by elevated CO₂ can influence forest processes biomass allocation and growth (Luo et al., 1994) and nutrient dynamics (Pregitzer et al., 1995). It might be said that leaf N concentrations are reduced as a result of increased N-use efficiency. However, as species differ in their uptake and allocation of nutrients like nitrogen (Den Hertog & Stulen 1990). In P. hexandrum, decrease of the leaf nitrogen concentration due to a doubling of the CO_2 concentration as in other species may therefore show a shift in the balance between root respiration for growth and that for ion uptake, leading to a zero net change (Den Hertog & Stulen 1990). The C-economy of this species under the given growth conditions is alike with that of other species (Den Hertog et al., 1993). This points out that the physiology of the plant is still affected by the higher atmospheric CO₂ level.

Although the elevated CO₂ resulted in increased dry matter, increased root dry weight contributed mainly to this increase, but the effect of elevated CO₂ on medicinal property of the plant is not assessed. Nautiyal and Purohit (2000), in case of aconites found 8 to 11- fold higher production of tubers in plants grown inside polyhouse $(4-5^{\circ}C \text{ higher temperature than open})$ compared to open field grown plants. They also concluded that percent alkaloids were also higher in plants grown in polyhouse. Accordingly, the role of elevated CO₂ on the medicinal property of this plant requires further attention. It is a challenging goal to try and relate the effects of CO₂ concentration to active constituents of the plant for future mitigation processes under changing climate with increased temperature and CO₂ enriched environment.

Acknowledgement

We thank Surendra Singh Rawat, Karan Singh Rauthan and Girish Nautiyal for maintaining the remote alpine CO_2 -enrichment facility. Thanks are due to Prof. A. R. Nautiyal, Director, HAPPRC for providing necessary facilities. The research was supported by a grant (14/3/2006-ERS/RE) from Ministry of Environment and Forest (MoEF), New Delhi.

Correspondence to:

Ashish Kumar Chaturvedi High Altitude Plant Physiology Research Centre Post Box No. -14, H N B Garhwal University Srinagar Garhwal – 246174, Uttarakhand, India Phone No. – 09411056641 (M), 01346252172 (O) Fax No. – 01346252070 ashi spc@rediffmail.com

References

- IPCC. Climate change 2007: Impacts, Adaptation and Vulnerability. Contribution of Working Group II to Fourth Assessment Report of the Intergovernmental Panel on Climate Change. Cambridge University Press, Cambridge. 2007.
- [2] Ward JK and Strain BR. Elevated CO₂ studies: past, present and future. Tree Physiology 1999; 19: 211–220.
- [3] Chapin FS III and Shaver GR. Physiological and growth responses of arctic plants to field experiment simulating climate change. Ecology 1996; 77: 822-840.
- [4] Havström M, Callaghan TV, Jonasson S. Differential growth responses of Cassiope tetragona, an arctic dwarf- shrub, to environmental perturbations among three contrasting high and sub-arctic sites. Oikos 1993; 66: 389-402.
- [5] Körner C, Diemer M, Schäppi B, Niklaus P, Arnone J. The responses of alpine grassland to four seasons of CO₂ enrichment: a synthesis. Acta Oecologia 1997; 18: 165-175.
- [6] Wada N, Shimono M, Miyamoto M, Kojima S. Warming effects on shoot development growth and biomass production in sympatric evergreen alpine dwarf shrubs *Empetrum nigrum* and *Loiseleuria procumbens*. Ecological Research 2002; 17: 125-132.
- [7] Bazzaz FA, Jasieński, Thomas SC, Wayne P. Microevolution responses in experimental populations of plants toCO₂-enriched environments: parallel results from two model system. Proceedings of the National Academy of Sciences (USA) 1995; 92: 8161-8165.
- [8] Saxe H, Ellsworth DS, Heath J. Tree and forest functioning in an enriched CO₂ atmosphere. New Phytologist 1998; 139: 395–436.
- [9] Ziska LH, Drake BG, Chamberlain S. Long-term photosynthetic response in single leaves of A C3 and C4 salt marsh species grown at elevated atmospheric CO₂. Oecologia 1990; 83: 469-472.
- [10] DeLucia EH, Sasek TW, Strain BR. Photosynthetic inhibition after long-term exposure to elevated levels of atmospheric

carbon dioxide. Photosynthetic Research 1985; 7:175–184.

- [11] Yelle S, Beeson RC Jr, Trudel MJ, Gosselin A. Acclimation of tomato species to high atmospheric CO₂. I. Sugar and starch concentrations. Plant Physiol. 1989; 90:1465-1472.
- [12] Dahlman RC. CO₂ and plants: revisited. Vegetatio 1993; 104/105: 339-355.
- [13] Tyree MT and Alexander JD. Plant water relations and the effects of elevated CO₂: a review and suggestions for future research. Vegetatio 1993; 104/105:47-62.
- [14] Uprety, DC. Carbon dioxide enrichment technology: Open top chambers a new tool for global climate research, J Sci Ind Res, 1998; 57:266-270.
- [15] Hunt R. Plant Growth Curves. The functional approach to plant growth analysis. E. Arnold Publishers, London. 1982.
- [16] Okalebo JR, Gathua KW, Woomer PL. Laboratory Methods of Soil and Plant analysis: a working manual, TSBF Programme, Kenya. 1993 :22-29.
- [17] Allen SE. Chemical analysis of Ecological Materials. Blackwell Scientific Publications, Oxford. 1974.
- [18] Kimball BA. Carbon dioxide and agricultural yield: an assemblage and analysis of 430 prior observations. *Agron. J.* 1983; 75: 779-788.
- [19] Cure JD and Acock B. Crop response to carbon dioxide doubling: A literature survey. Agric For Meteorol 1986; 38: 127-145.
- [20] Bazzaz FA. The response of natural ecosystems to the rising global CO₂ levels. Annu. Rev. Ecol. Syst. 1990; 21: 167- 196.
- [21] Poorter, H, Pot S and Lambers H. The effect of an elevated atmospheric CO 2 concentration on growth, photosynthesis and respiration of *Plantago major*. Physiol. Plant 1988; 73: 553-559.

- [22] Wong SC. Elevated atmospheric partial pressure of CO_2 and plant growth. II. Non-structural carbohydrate content and its effect on growth parameters. Photosynth. Res. 1990; 23: 171-180.
- [23] Luo Y, Field CB, Mooney HA. Predicting responses of photosynthesis and root fraction to elevated [CO₂]: interactions among carbon, nitrogen and growth. Plant, Cell and Environment 1994; 17:1195-1204.
- [24] Curtis PS. A meta-analysis of leaf gas exchange and nitrogen in trees grown under elevated carbon dioxide. Plant, Cell and Environment, 1996; 19: 127-137.
- [25] Curtis PS, Vogel CS, Pregitzer KS, Zak DR, Teeri JA. Interacting effects of soil fertility and atmospheric CO₂ on leaf area growth and carbon gain physiology in *Populus xeuramericana* (Dode) Guinier. New Phytologist 1995; 129: 253-263
- [26] Pregitzer KS, Zak DR, Curtis PS, Kubiske ME, Teeri JA, Vogel CS. Atmospheric CO₂, soil nitrogen and turnover of fine roots. New Phytologist 1995; 129:579-585.
- [27] Den Hertog J and Stulen I. The effects of an elevated atmospheric CO₂-concentration on dry matter and nitrogen allocation. In: Goudriaan, J, Van Keulen, H and Van Laar, HH (eds), The Greenhouse Effect and Primary Productivity in European Agro-ecosystems 1990: 27-30, Pudoc, Wageningen.
- [28] Den Hertog J, Stulen I, Lambers H. Assimilation, respiration and allocation of carbon in Plantago major as affected by atmospheric CO 2 levels: a case study. Vegetatio 1993; 104/105: 369-378.
- [29] Nautiyal MC and Purohit AN. Cultivation of Himalayan aconites under polyhouse conditions. Curr. Sci, 2000; 78 (9): 1062-1063.